## STEP BY STEP DRAWING






given box. Then color it as shown.

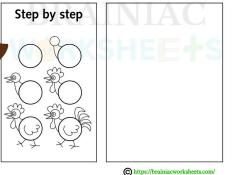
Instruction 2: Fill in the blanks.





given box. Then color it as shown.

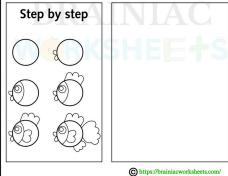
Instruction 2: Fill in the blanks.



Instruction I: Follow the given steps and draw the same in the

Instruction 2: Fill in the blanks.







## Inspire, Engage, & Educate Young Minds

Written by


Snehasish Mondal

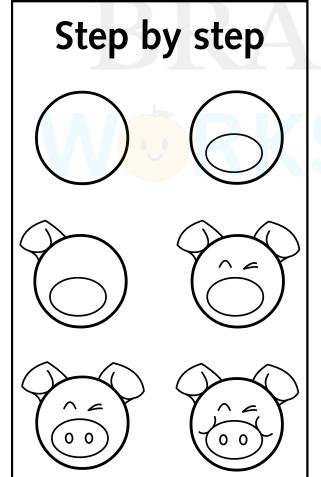
&


Simran Mondal

Instruction 2: Fill in the blanks.

This is a \_\_\_\_



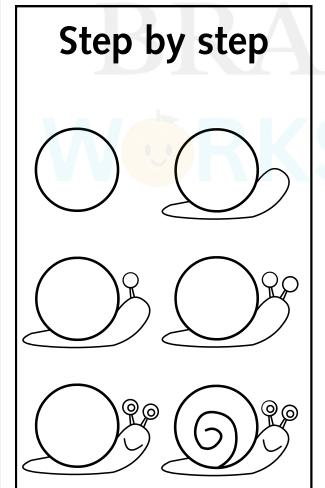




Instruction 2: Fill in the blanks.

This is a \_\_\_\_



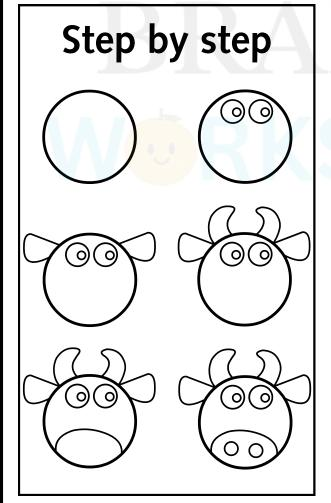




Instruction 2: Fill in the blanks.

This is a \_\_\_\_




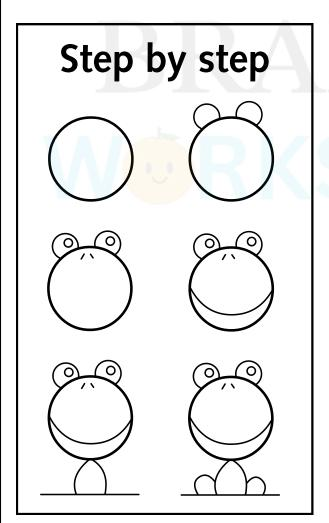





Instruction 2: Fill in the blanks.

This is a \_\_\_\_\_




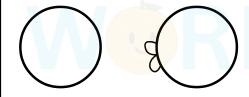


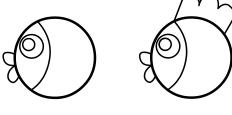



Instruction 2: Fill in the blanks.

This is a \_\_\_\_\_












Instruction 2: Fill in the blanks.


This is a \_\_\_\_\_






Instruction 2: Fill in the blanks.

This is a \_\_\_\_



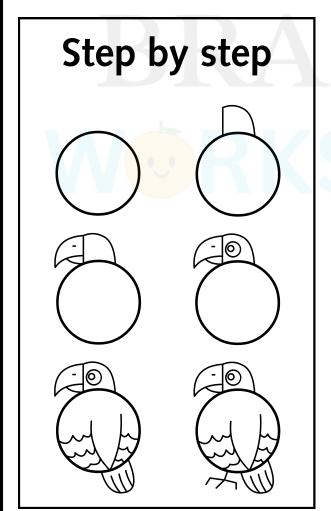




Instruction 2: Fill in the blanks.

This is a \_\_\_\_\_




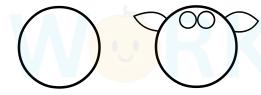






Instruction 2: Fill in the blanks.

This is a \_\_\_\_\_












Instruction 2: Fill in the blanks.

This is a \_\_\_\_\_



















Instruction 2: Fill in the blanks.


This is a \_\_\_\_

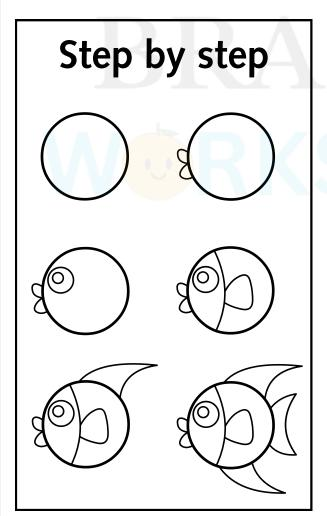




Instruction 2: Fill in the blanks.

This is a \_\_\_\_\_







Instruction 2: Fill in the blanks.

This is a \_\_\_\_\_

